Understanding the Experiences of Homeless People: A Study of Housing First & Continuum of Care Services in Europe

Rachel M. Manning Ronni M. Greenwood Branagh R. O'Shaughnessy

University of Limerick, Ireland









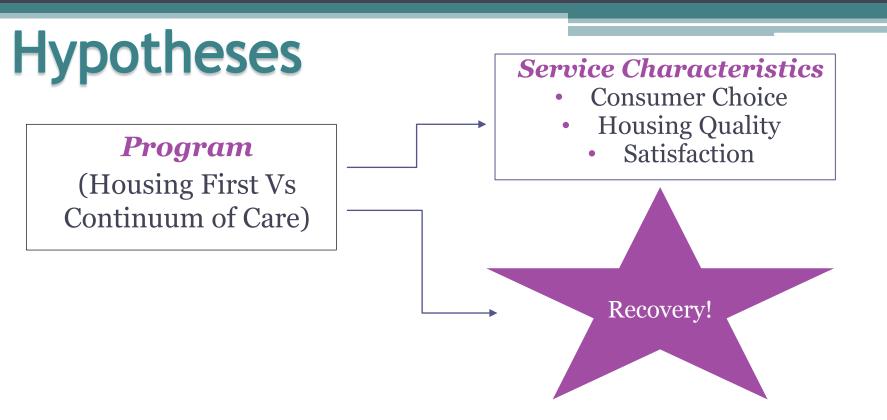
Overview

Our Research:

- As part of H2020 "Homelessness as Unfairness"
 Home-EU project, we seek to understand how homeless services can most effectively promote recovery among service users.
 - Particularly interested in Housing First vs. Continuum of Care services.

Why?


- "It won't work here";
- "We're already doing it";
- "We're *sort of* doing it";
- "there's no difference between the models";



- Housing stability (Tsemberis & Eisenberg, 2000);
- Psychiatric symptoms (Greenwood, Schaefer-McDaniel, Tsemberis & Winkel, 2005);
- Community integration (Gulcur, 2007).

Data collection

• Quantitative snapshot of the experiences of service users in either Continuum of Care or Housing First services (May – Sept 2018) across 8 EU countries:



Participants n = 573

	Ppts (n =)		Age (in years)		Gender (Male)		Relationship (Single)	
	HF	OS	HF	OS	HF	OS	HF	OS
France	40	39	M = 41 $(SD = 8)$	M = 43 $(SD = 12)$	62.5%	82.1%	72.5%	84.6%
Ireland	38	45	M = 42 $(SD = 2)$	M = 40 $(SD = 14)$	76.3%	72.1%	47.4%	60.5%
Italy	38	46	M = 58 $(SD = 10$	M = 54 $(SD = 10)$	84.2%	84.4%	42.1%	32%
Poland	-	45	-	M = 46 $(SD = 16)$	-	68.9%	-	57.8%
Portugal	41	36	M = 45 $(SD = 12)$	M = 49 $(SD = 9)$	78%	69.4%	87.8%	69.4%
Spain	34	35	M = 47 $(SD = 10)$	M = 49 $(SD = 6)$	76.5%	71.4%	52.9%	51.4%
Sweden	21	48	M = 54 $(SD = 8)$	M = 48 $(SD = 12)$	81%	83.3%	61.9%	57.4%
The Netherlands	32	35	M = 48 $(SD = 9)$	M = 47 (SD = 13)	65.6%	82.9%	71%	65.7%

Choice

Significant interaction of Country & Group: F(6,399) = 40.89 p = .001;

Across countries:

• Significantly more choice in HF (1.09, SE = .08, p .001).

Within countries:

 HF participants consistently reported more choice:



Housing Quality

Grand Mean (M = 3.04, SE = .03);

Significant Interaction of Country & Group: F(6,484) = 23.31 p = .001;

Across countries:

• Overall, housing quality significantly higher in HF (.19, *SE* = .06, *p* .001).

Within countries:

 Better housing quality in HF in all countries, except France & The Netherlands



Satisfaction with Services

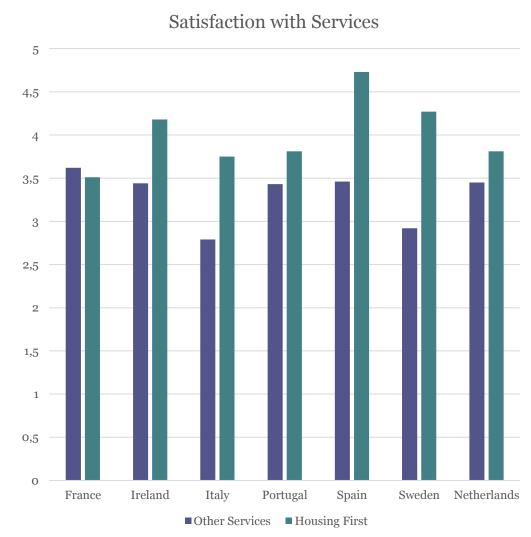
Interaction Country & Group: F(6,407) = 11.92 p = .001;

Across countries:

• Overall, satisfaction significantly higher in HF (.33, SE = .09, p .001).

Within countries:

• HF better housing quality in all countries, except France & The Netherlands:



Residential Stability

100

Grand Mean (
$$M = 38.52\%$$
, $SE = 1.29$);

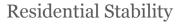
Interaction Country & Group: F(6,482) = 20.13, p = .001;

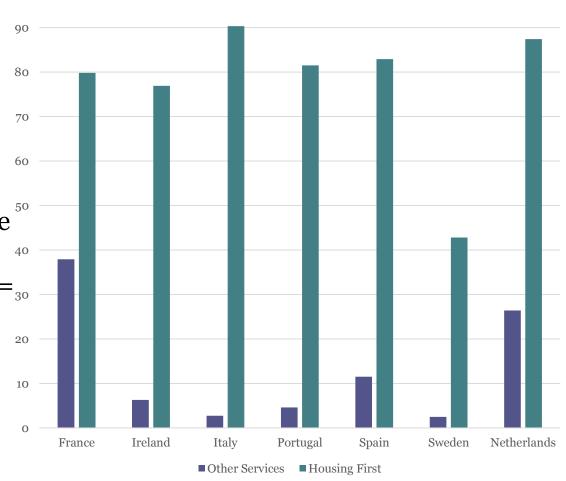
Across countries:

• Overall, % time in private housing significantly higher in HF (54,03, $SE = _{30}$ 2.56, p .001).

Within countries:

 HF more stable housing in all countries:





Psychiatric Symptoms

Grand Mean (
$$M = 1.95, SE = .05$$
);

Interaction Country & Group: F(6,461) = 3.39 p = .01;

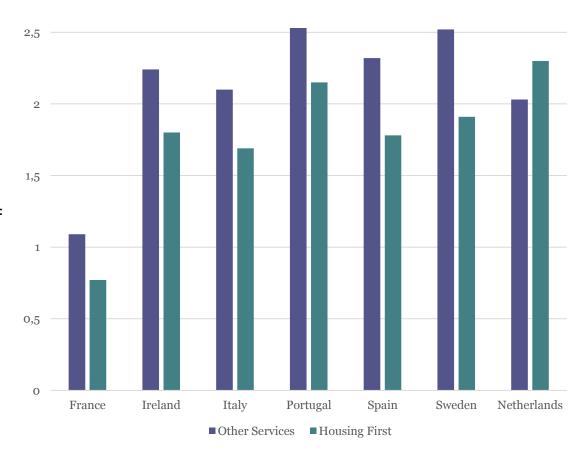
Across countries:

• Overall, fewer psychiatric symptoms in HF (-.19, SE = .09, p .05).

Within countries:

 HF fewer psychiatric symptoms in Ireland, Italy, Portugal, Sweden. No differences in Spain, France or The Netherlands.





Community Integration

Grand Mean (M = 3.75, $SE_{4.5} = .04$);

Interaction Country & Group: F(6,467) = 5.172 p = .001;

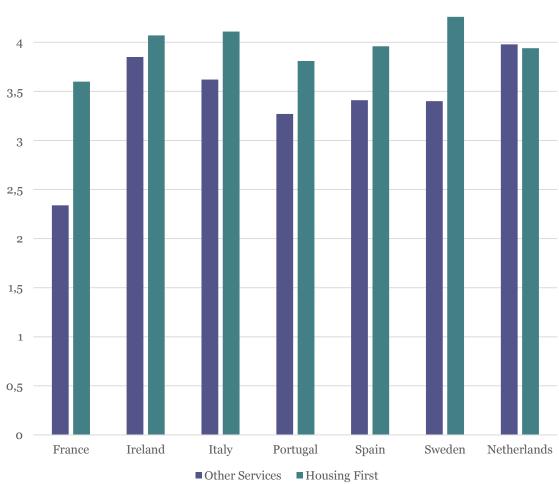
Across countries:

• Overall, integration significantly higher in HF (,26, SE = .07, p .001).

Within countries:

 More integration in HF in Italy, Portugal, Spain, & Sweden. No differences France, Ireland or The Netherlands.





Conclusions

Snapshot of homeless services in Europe shows clear differences in service users':

- Perceptions of services (choice, housing quality, satisfaction)
- Various recovery experiences (residential stability, mental health, community integration).

i.e. Housing First does 'work' in different contexts.

Next Steps:

- Understanding relationships between variables of interest;
- Survival Analysis;
- Linking findings to other ecological levels (e.g., WP2, WP4, & WP5 Home EU).

Thank you!